1. Product description

Applications

The Grundfos Series 100 circulator pumps are specifically designed for heating systems. The pumps are also suitable for circulation of domestic hot water and for circulation of liquid in cooling and air-conditioning systems.

Heating systems

For central and district heating systems, use pump type UPS.

The UPS can be operated at three different speeds. The pumps are used primarily for one- and two-pipe heating systems, but are, for example, also suitable for mixing loops in large systems.

For underfloor heating systems, we recommend using pump type UP(S) N, as the pumped liquid may often become aerated, causing an ordinary cast-iron pump housing to corrode.

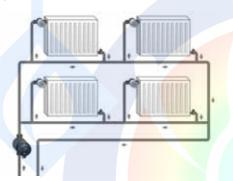


Fig. 1 One-pipe heating system

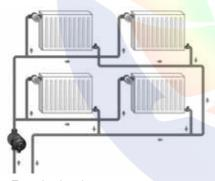
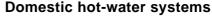


Fig. 2 Two-pipe heating system



For circulation in domestic hot-water systems, use pump type GRUNDFOS UP N with stainless-steel pump housing.

The UP N can be connected to an on/off time switch to save energy. The on/off time switch can switch the pump on/off to limit pump operation to periods when hot water is usually required.

Cooling and air-conditioning systems

For cooling and air-conditioning systems, use standard UPS pumps or the special versions, types UPS K and UP KU, depending on type and size. See also *Product range* on page 7.


Temperature ranges: -25 to +95 °C -25 to +110 °C.

These pumps are suitable for circulation of both cold and hot water.

Type key

FM03 8990 4507

TM03 8989 4507



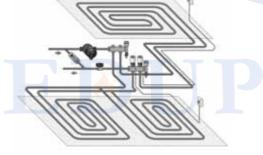

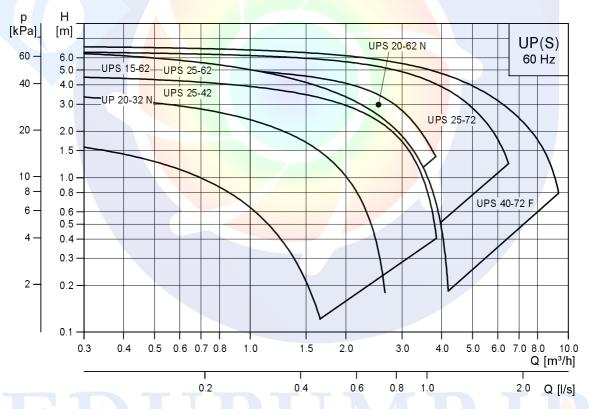


Fig. 3 Underfloor heating system

Performance range



TM00 9602 1709



TM04 4621 1809

4. Construction

The UP and UPS(D) pumps are of the canned-rotor type, i.e. pump and motor form an integral unit without shaft seal and with only two gaskets for sealing. The bearings are lubricated by the pumped liquid.

The pumps are characterised by the following:

- ceramic shaft and radial bearing
- · carbon thrust bearing
- · stainless-steel rotor can and bearing plate
- · impeller of corrosion-resistant material
- · pump housing of cast iron or stainless steel.

Motor

The motor is a 2- or 4-pole, asynchronous, squirrel-cage motor in conformity with the EMC directive.

Standards used: EN 61000-6-2 and EN 61000-6-3.

The terminal box is easily accessible and has functional cable connecting terminals. The cable entry is tight and incorporates cable relief.

The terminal box and the motor-pump unit have been wet-tested according to the Low Voltage Directive. Standards used: EN 60335-1 and EN 60335-2-51.

The cable entry of single-phase motors can be pushed out of its guide to facilitate correct fitting of the cable.

Insulation class: F/H.

Cable connection: Pg 11 for 5.6 to 10 mm cable.

The motor incorporates thermal overload or impedance protection. Therefore, no external motor protection is required.

Sectional drawings

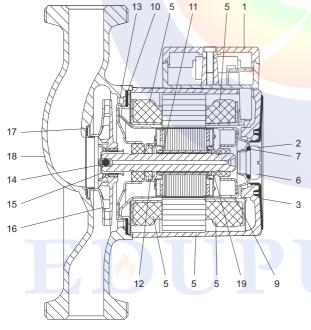


Fig. 4 Three-phase UP pump

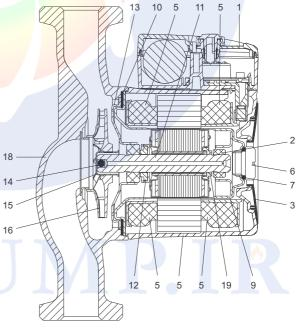


Fig. 5 Single-phase UP pump

TM06 3448 0415

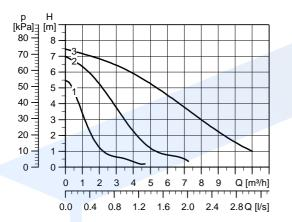
TM06 3285 0415

Material specification

Pos.	Component	Material	EN	AISI		
	Terminal box	Composite, PPE/PS				
1	 Terminal box cover 	Composite, PPE/PS				
	 Electric unit (single-phase only) 	Composite, PET				
2	Radial bearing	Ceramics				
3	Nameplate	Composite, PA66				
	Stator housing	Aluminium, AlSi10Cu ₂				
5	Stator winding cap	Composite, PET				
	Stator windings	Copper				
6	Air vent screw	Brass, nickel-plated, Ms58 2.0401.30				
7, 10	Gaskets	EPDM rubber				
9	Rotor can	Stainless steel	1.4301/1.4521	304		
11	Shaft, complete	Ceramics				
	Shart, complete	Stainless steel for UPS xx-100	1.4404	316L		
12	Thrust bearing	Carbon				
12	Thrust bearing retainer	EPDM rubber				
13	Bearing plate	Stainless steel	1.4301	304		
14	Ball (non-return valve)	EPDM rubber				
15	Split cone	Stainless steel	1.4301	304		
16	Impeller	Composite, PES/PP 30 % GF				
17	Neck ring	Stainless steel	1.4301	304		
18		Cast iron	EN-JL1020	A48-25E		
	Pump housing	3331	EN-JL1030	A48-30		
	Tamp reading	Stainless steel	1.4301	304		
			1.4308	CF8		
19	Stop ring	Composite, PES				
	Non-return valve casing (twin-head pump)	Composite				
	Valve flap (twin-head pum <mark>p)</mark>	EPDM rubber				
20	Intermediate ring	Stainless steel	1.4301	304		



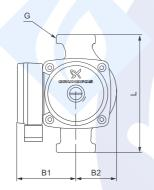
UPS 32-80 (N)

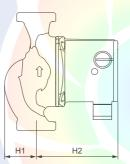


Electrical data 1 x 230 V, 50 Hz

Speed	P1 [W]	I _{1/1} [A]
3	220	0.98
2	200	0.90
1	135	0.60

Dimensions





Connections: See *Pipe connections*, page 85.

System pressure: Max. 10 bar

Liquid temperature: -25 to +110 °C (TF 110)

Also available with: Stainless-steel pump housing, type N (only UPS 32-80 180)

Pump type		Dimensions [mm]				Weigh	nts [kg]	Shipping volume	
i unip type	L	H1	H2	B1	B2	G	Net	Gross	[m ³]
UPS 32-80	180	48	121	82	62	2"	4.6	5.0	0.008
UPS 32-80 N*	180	48	121	82	62	2"	4.9	5.2	0.008

TM06 5360 4515

TM04 3761 2409



^{*} This circulator is suitable for drinking water only.

WWW.EDUPUMP.IR

تولید بوسترپمپ آتشنشانی

در كلاسهاى S3 - S2 - S1

مورد تاییدسازمان آتشنشانی تهران

اولین و بزرگترین

سایت تخصصی سیستمهای پمپاژ با امکان محاسبه آنلاین و انتخاب پمپ



اولین و بزرگترین مرجع انتخاب آنلاین سی

انتخاب آنلاین انواع پمپ ارائه مطالب تخصصي

انتخاب آنلاين انواع بوسترپمپ



تولید بوستر پمپ آبرساني دور متغير بدون محدوديت برند

اولين سايت مرجع

انتخاب آنلاین پمپ

صنعت

معدن

ایمنی و آتشنشانی آب و فاضلاب صنايع غذايي استخر

در حوزههای:





آمــوزش

تهویه و تخلیه دود سیستمهای پمپاژ ايمنى معماري اطفاء حريق اعلام حريق

مشاوره - طراحي - اجراء

تاسیسات مکانیکی (موتورخانه - استخر) تهویه و تخلیه دود سیستمهای پمپاژ ايمنى معماري اعلام حريق اطفاء حريق

نرمافزار فنی و مهندسی استخر، سونا و جکوزی سیستمهای پمپاژ

سرمایش و گرمایش موتورخانه

تهــران، سعـدی شمـالـی، خیابان مرادی نور، پـلاک ۳۱ تلفن: ۶۹۶۶۸۶۷۷–۲۱ه فکس: ۵۵۸۷۶۷۷–۲۱ه