### 1. Product description

### **Applications**

The Grundfos Series 100 circulator pumps are specifically designed for heating systems. The pumps are also suitable for circulation of domestic hot water and for circulation of liquid in cooling and air-conditioning systems.

### **Heating systems**

For central and district heating systems, use pump type UPS.

The UPS can be operated at three different speeds. The pumps are used primarily for one- and two-pipe heating systems, but are, for example, also suitable for mixing loops in large systems.

For underfloor heating systems, we recommend using pump type UP(S) N, as the pumped liquid may often become aerated, causing an ordinary cast-iron pump housing to corrode.

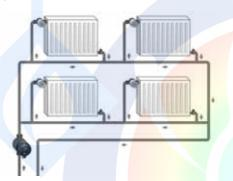


Fig. 1 One-pipe heating system

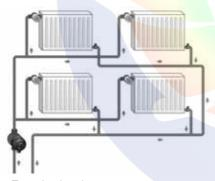
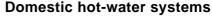


Fig. 2 Two-pipe heating system



For circulation in domestic hot-water systems, use pump type GRUNDFOS UP N with stainless-steel pump housing.

The UP N can be connected to an on/off time switch to save energy. The on/off time switch can switch the pump on/off to limit pump operation to periods when hot water is usually required.

### Cooling and air-conditioning systems

For cooling and air-conditioning systems, use standard UPS pumps or the special versions, types UPS K and UP KU, depending on type and size. See also *Product range* on page 7.


Temperature ranges: -25 to +95 °C -25 to +110 °C.

These pumps are suitable for circulation of both cold and hot water.

### Type key

FM03 8990 4507

TM03 8989 4507



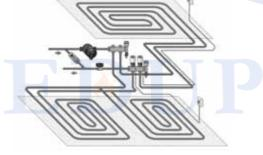

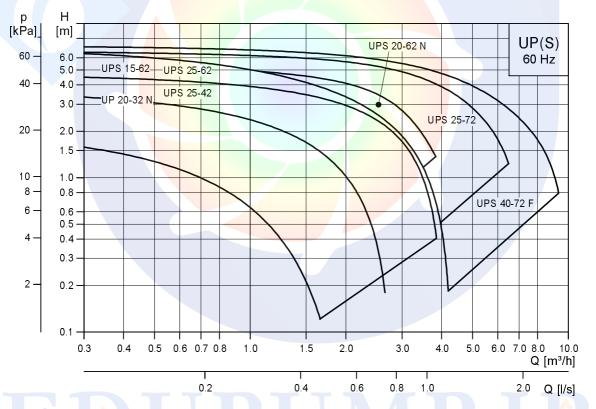


Fig. 3 Underfloor heating system

### Performance range



TM00 9602 1709



TM04 4621 1809

### 4. Construction

The UP and UPS(D) pumps are of the canned-rotor type, i.e. pump and motor form an integral unit without shaft seal and with only two gaskets for sealing. The bearings are lubricated by the pumped liquid.

The pumps are characterised by the following:

- ceramic shaft and radial bearing
- · carbon thrust bearing
- · stainless-steel rotor can and bearing plate
- · impeller of corrosion-resistant material
- · pump housing of cast iron or stainless steel.

### Motor

The motor is a 2- or 4-pole, asynchronous, squirrel-cage motor in conformity with the EMC directive.

Standards used: EN 61000-6-2 and EN 61000-6-3.

The terminal box is easily accessible and has functional cable connecting terminals. The cable entry is tight and incorporates cable relief.

The terminal box and the motor-pump unit have been wet-tested according to the Low Voltage Directive. Standards used: EN 60335-1 and EN 60335-2-51.

The cable entry of single-phase motors can be pushed out of its guide to facilitate correct fitting of the cable.

Insulation class: F/H.

Cable connection: Pg 11 for 5.6 to 10 mm cable.

The motor incorporates thermal overload or impedance protection. Therefore, no external motor protection is required.

### Sectional drawings

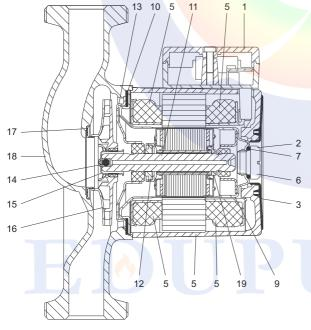


Fig. 4 Three-phase UP pump

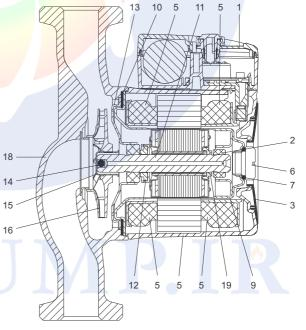


Fig. 5 Single-phase UP pump

TM06 3448 0415

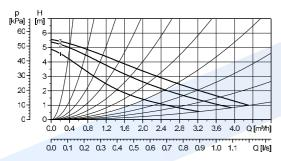
TM06 3285 0415

### **Material specification**

Pos.	Component	Material	EN	AISI			
	Terminal box	Composite, PPE/PS					
1	<ul> <li>Terminal box cover</li> </ul>	Composite, PPE/PS					
	<ul> <li>Electric unit (single-phase only)</li> </ul>	Composite, PET					
2	Radial bearing	Ceramics					
3	Nameplate	Composite, PA66					
	Stator housing	Aluminium, AlSi10Cu <sub>2</sub>					
5	Stator winding cap	Composite, PET					
	Stator windings	Copper					
6	Air vent screw	Brass, nickel-plated, Ms58	2.0401.30				
7, 10	Gaskets	EPDM rubber					
9	Rotor can	Stainless steel	1.4301/1.4521	304			
11	Shaft, complete	Ceramics					
	Shart, complete	Stainless steel for UPS xx-100	1.4404	316L			
12	Thrust bearing	Carbon					
12	Thrust bearing retainer	EPDM rubber					
13	Bearing plate	Stainless steel	1.4301	304			
14	Ball (non-return valve)	EPDM rubber					
15	Split cone	Stainless steel	1.4301	304			
16	Impeller	Composite, PES/PP 30 % GF					
17	Neck ring	Stainless steel	1.4301	304			
		Cast iron	EN-JL1020	A48-25			
18	Pump housing		EN-JL1030	A48-30			
10		Stainless steel	1.4301	304			
			1.4308	CF8			
19	Stop ring	Composite, PES					
	Non-return valve casing (twin-head pump)	Composite					
	Valve flap (twin-head pum <mark>p)</mark>	EPDM rubber					
20	Intermediate ring	Stainless steel	1.4301	304			



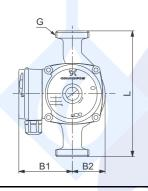
### **UPS 32-60**

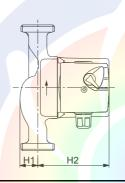


### Electrical data 1 x 230 V, 50 Hz

Speed	P1 [W]	I <sub>1/1</sub> [A]		
3	60	0.28		
2	55	0.25		
1	50	0.21		

### **Dimensions**





Connections: See Max.

See *Pipe connections*, page 85. Max. 10 bar

Liquid temperature: +2 to +110 °C (TF 110)

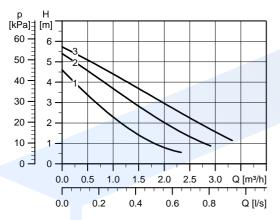
Pump type			Dimensions [mm]					We	Shipping volume	
Pump type		L	H1	H2	B1	B2	G	Net	Gross	[m <sup>3</sup> ]
UPS 32-60	1	80	38	96	75	50	2"	2.6	2.8	0.004

TM00 9386 4512

TM04 3589 4608

# EDUPUMP.IR

### **UPS 20-60 N**

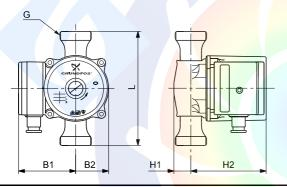


TM05 1720 3611

### Electrical data 1 x 230 V, 50 Hz

Speed	P1 [W]	I <sub>1/1</sub> [A]
3	70	0.30
2	60	0.27
1	50	0.22

#### **Dimensions**



Connections:
System pressure:
Liquid temperature:

See *Pipe connections*, page 85.

Max. 10 bar
+2 to +110 °C (TF 110)
-25 to +110 °C (TF 110)

Pump type		Dimensions [mm]					Weights [kg]		Shipping_volume
rump type	L	H1	H2	B1	B2	G	Net	Gross	[m <sup>3</sup> ]
UPS 20-60 N*	150	28	102	75	47	1 1/4"	3.5	3.8	0.004

TM00 9388 4512

# EDUPUMP.IR

<sup>\*</sup> This circulator is suitable for drinking water only.

# WWW.EDUPUMP.IR

تولید بوسترپمپ آتشنشانی

در كلاسهاى S3 - S2 - S1

مورد تاییدسازمان آتشنشانی تهران

### اولین و بزرگترین

سایت تخصصی سیستمهای پمپاژ با امکان محاسبه آنلاین و انتخاب پمپ



### اولین و بزرگترین مرجع انتخاب آنلاین سی

انتخاب آنلاین انواع پمپ ارائه مطالب تخصصي

انتخاب آنلاين انواع بوسترپمپ



تولید بوستر پمپ آبرساني دور متغير بدون محدوديت برند

اولين سايت مرجع

انتخاب آنلاین پمپ

صنعت

معدن

ایمنی و آتشنشانی آب و فاضلاب صنايع غذايي استخر

در حوزههای:





## آمــوزش

تهویه و تخلیه دود سیستمهای پمپاژ ايمنى معماري اطفاء حريق اعلام حريق

## مشاوره - طراحي - اجراء

تاسیسات مکانیکی (موتورخانه - استخر) تهویه و تخلیه دود سیستمهای پمپاژ ايمنى معماري اعلام حريق اطفاء حريق

نرمافزار فنی و مهندسی استخر، سونا و جکوزی سیستمهای پمپاژ

سرمایش و گرمایش موتورخانه

تهــران، سعـدی شمـالـی، خیابان مرادی نور، پـلاک ۳۱ تلفن: ۶۹۶۶۸۶۷۷–۲۱ه فکس: ۵۲۱–۷۷۶۷۸۶۵۹

